



Individual Tactical Objective: Man marking from behind.

Technical Objective: Running with the ball and shooting.

Motor Athletic Objective: Strengthening and

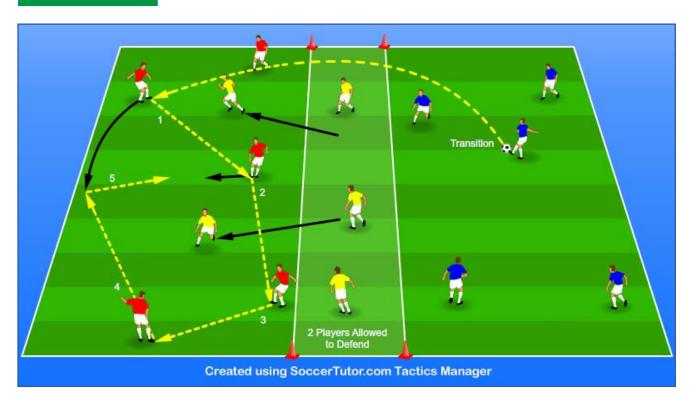
explosive power.

Duration of Session: 115 minutes

We recommend starting the session with exercises for general mobility to prevent injuries.

1. Warm Up

Possession and Long Passing Transition Game 20 mins



Description

We have 3 teams of 5 players. Divide the area into 3 zones as shown in the diagram.

The team in possession (blue) play a long pass to the team in red. This team must make 5 passes before making a long pass back to the blue team.

The yellow team must use 2 players to apply pressure in the appropriate zone, but 3 players must remain in the middle zone trying to intercept the ball.

If the defending team win the ball, they must pass the ball to the other team and the team who lost possession must then apply pressure (becoming the defending team).

Full warm up schedule:

- 1. Transition Game 4 minutes.
- 2. Dynamic Stretching 5 minutes.

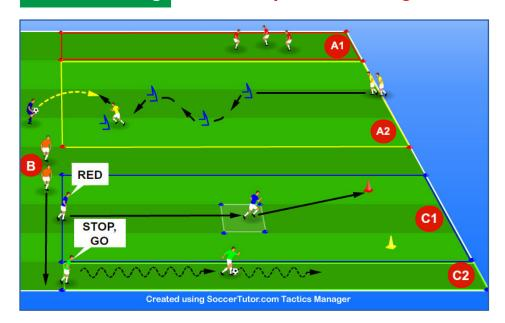
- 3. Transition Game 4 minutes.
- 4. Dynamic Stretching 5 minutes.



2. Conditioning

Position Specific Training Exercises

15 mins



Description

Centre backs and forwards A1) 4 series of 10 x squats with 30 seconds recovery in between.

A2) Jump over 3 hurdles and at the fourth head the ball launched by the coach (2 x 10 repetitions).

Midfielders

B) 7 minutes running around the field alternating 45 seconds of jogging to 15 seconds sprinting.

(Twice with 2 minutes recovery in between).

Full backs and wide Midfielders

C1) 15 yard sprint, stop in the square and sprint towards the cone called out by a teammate (2×10 repetitions with 2 minutes recovery in between).

C2) Running with the ball over 60 yards with teammate calling 'stop' and 'go.' (2×5) repetitions with 2 minutes recovery).

3. Technical

1-2 Combination Play with Close Pressure



Description

In an area 15 x 10 yards, we have 2 players positioned at the sides.

15 mins

Player 1 starts by playing a 1-2 combination with the outside player (S1). Player 2 applies passive pressure.

When Player 1 receives the ball back, he passes to Player 2 and moves to apply passive pressure.


Player 3 then starts the same sequence again, as shown in part 2.

Coaching Points

- 1. The rhythm of the movement together with the pass is key.
- 2. The second pass of the 1-2 needs to be out in front of the player to run onto and make a 1 touch pass.
- 3. The side players should move to meet the ball and approach it half turned.

TWO Full Season Academy Training Programs U9-15

88 Sessions (440 Practices) from Italian Serie 'A' Coaches
Now you can have TWO complete full season
sessions that are used at top Professional Academies
like AFC Fiorentina and the successful Empoli FC



Purchase the **Books / eBooks individually or as Set**:

http://shop.soccertutor.com/Full-Season-Academy-Training-U9-15-Book-Set-p/st-b017.htm

Diagrams were created using www.SoccerTutor.com Tactics

Manager Software http://www.soccertutor.com/tacticsmanager