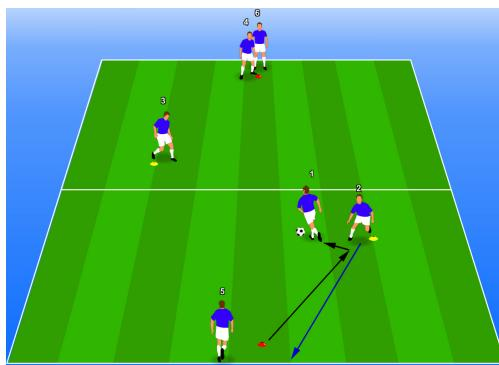


Italian Serie 'A' Academy Cut and Change Technical Training Drill

The following drill is just one of **102 exercises included in Ball Control 2 DVD-Set**. The teaching methods in the DVDs are the same that have been developed in the youth and <u>academies of the Italian Serie 'A'</u>

Technical Ball Control 'Cut and Change' Training Drill...



STEP 1 of 4

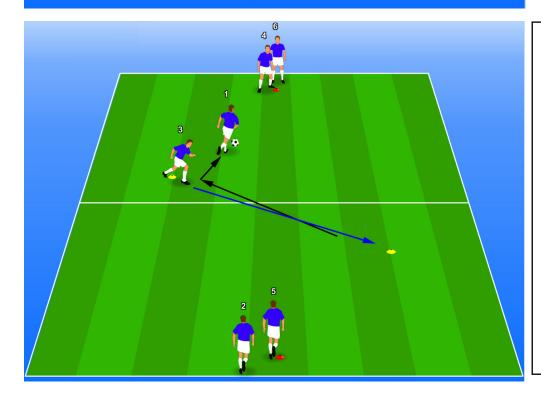
PLAYER 1 STARTS BY ATTACKING PLAYER 2, JUST BEFORE HE APPROACHES 2, 1 MUST CUT AND CHANGE DIRECTION WITH THE INSIDE OF THE RIGHT FOOT AND THEN ATTACK TOWARDS PLAYER 3.

PLAYER 2 THEN MOVES TO THE BACK OF PLAYER 5.

STEP 2 of 4

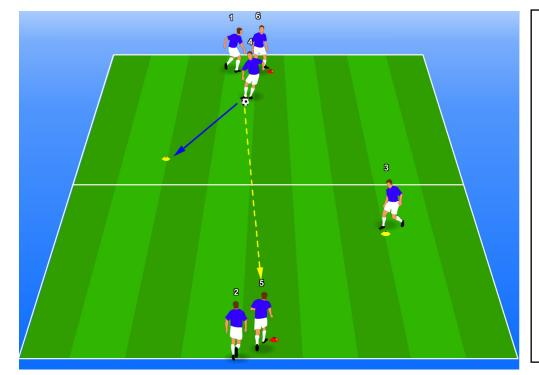
PLAYER 1 MUST CUT AND CHANGE DIRECTION WITH THE INSIDE OF THE LEFT FOOT BEFORE EXCHANGING THE BALL WITH PLAYER 4.

PLAYER 3 SPRINTS INTO PLAYER 2s PREVIOUS POSITION.





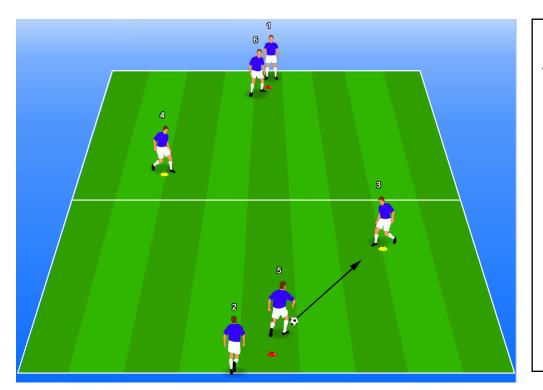




STEP 3 of 4

PLAYER 4 PASSES FIRST TIME TO PLAYER 5 BEFORE SPRINTING INTO PLAYER 3s PREVIOUS POSITION.

PLAYER 1 MOVES TO THE BACK OF PLAYER 6.



STEP 4 of 4

THE SAME SEQUENCE CONTINUES...



Coaching Points:

- 1. As approaching the player, cut the ball into the direction you want to go in.
- 2. After turning, accelerate away
- 3. To keep the exercise realistic, defenders should provide passive pressure.
- 4. There should be a fast pace throughout the exercise.



This is just 1 of **<u>102 different</u> <u>exercises</u>** included with:

Ball Control Vol. 1 and 2 DVD Set -Italian Style <u>Academy Technical</u> <u>Skills Training Program</u>

Click the link below to buy your copies now:

http://shop.soccertutor.com/Ball-Control-2-DVD-Set-Italian-Style-Academy-p/st-d003.htm

Produced by Coach George using Tactics Manager Software for creating the diagrams. Purchase your personal copy now: <u>http://www.SoccerTutor.com/TacticsManager</u>